

SUPPORT FOR STEPS TO DISCOURAGE ILLEGAL IMMIGRATION





KEY TAKEAWAYS

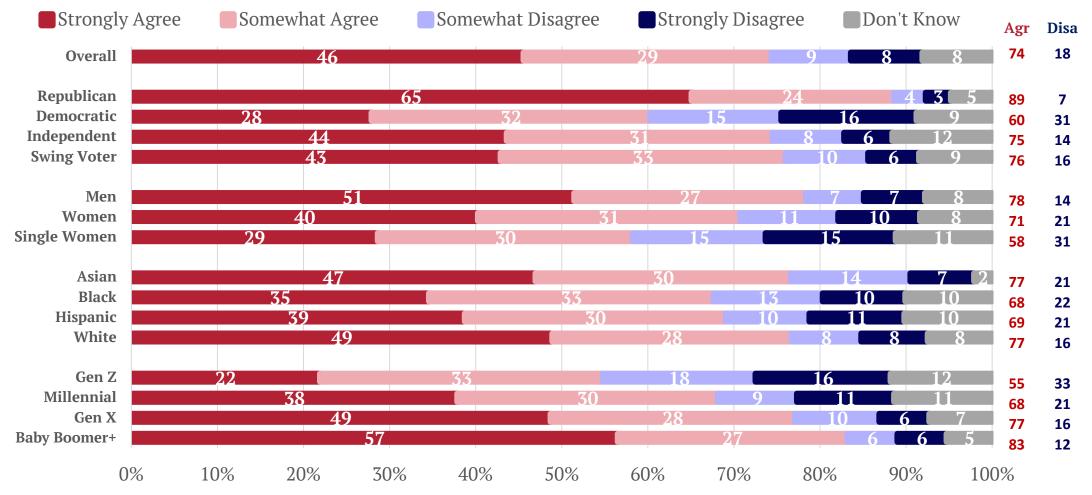
- About 75% of voters agree the U.S. should prioritize border security and stopping illegal immigration before addressing the status of illegal immigrants already in the country.
- Two-thirds of voters are in favor of laws that simplify the deportation of illegal immigrants back to their home countries.
- Almost 60% of voters support the idea of stopping automatic citizenship for children born in the U.S. to non-citizen or legal immigrant parents.
- Just over half of voters support changing census procedures to stop counting illegal immigrants and making it more difficult for illegal immigrants to find jobs and send money abroad.



STRONG SUPPORT FOR 'BORDER SECURITY FIRST'

SUPPORT SPANS ALL PARTISAN, GENDER, RACIAL AND AGE DEMOGRAPHICS

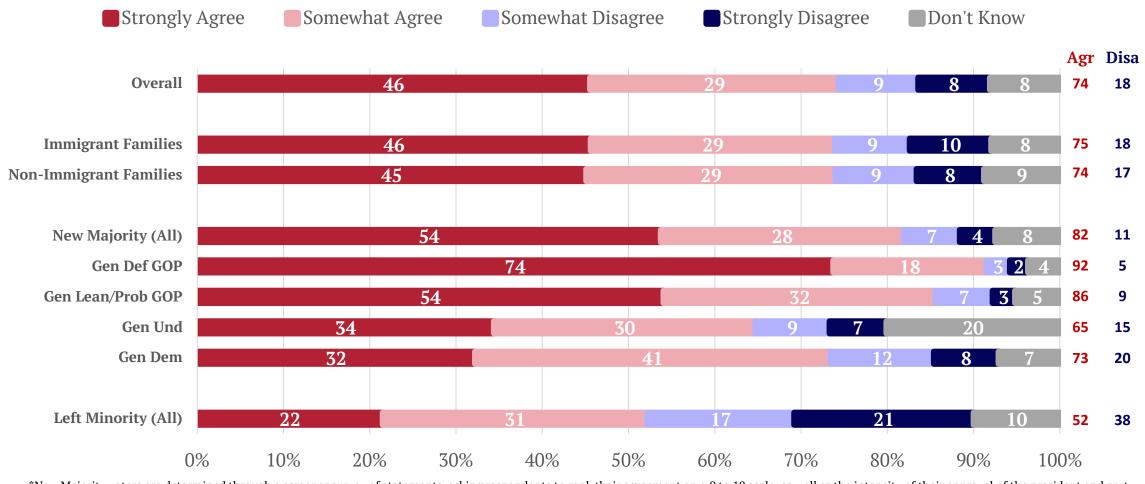
"To discourage illegal immigration, do you agree or disagree that the United States should first focus on securing its borders, fixing its immigration laws, and ending illegal immigration before making decisions about what to do about illegal immigrants already in the country?"





'BORDER SECURITY FIRST' APPROACH SUPPORTEDBY 8-IN-10 NEW MAJORITY VOTERS

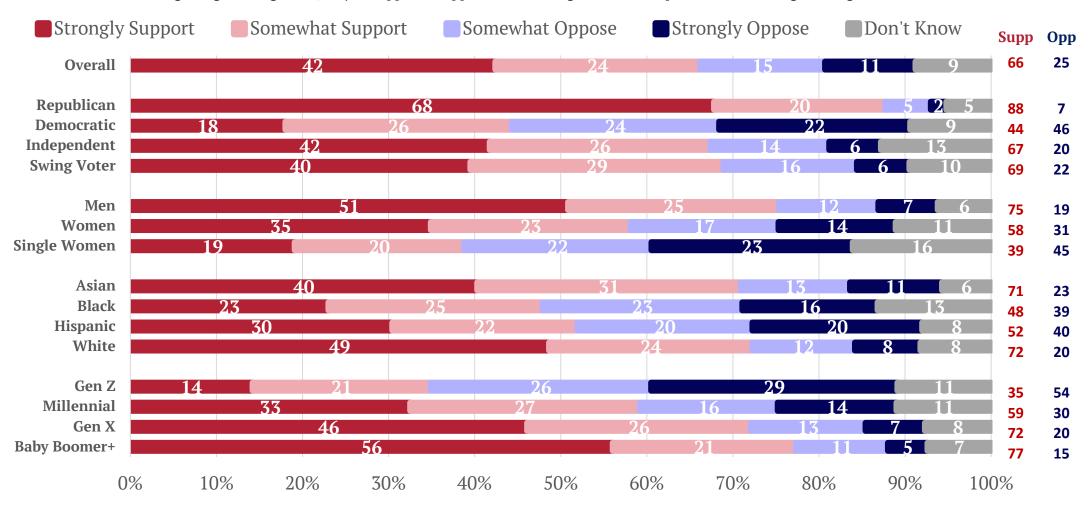
"To discourage illegal immigration, do you agree or disagree that the United States should first focus on securing its borders, fixing its immigration laws, and ending illegal immigration before making decisions about what to do about illegal immigrants already in the country?"



^{*}New Majority voters are determined through a screener survey of statements, asking respondents to rank their agreement on a 0 to 10 scale, as well as the intensity of their approval of the president and party preference on the generic ballot.

2-IN-3 VOTERS SUPPORT MAKING IT EASIER TO DEPORT ILLEGAL IMMIGRANTS

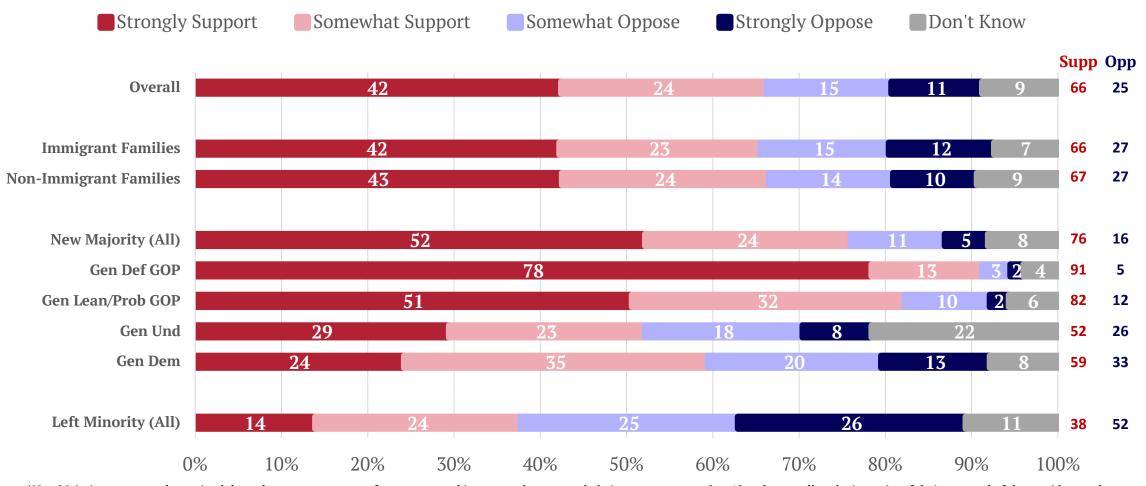
"To discourage illegal immigration, do you support or oppose laws making it easier to deport and return illegal immigrants to their home countries?"





MAKING DEPORTATIONS EASIER UNITES NEW MAJORITY VOTERS AND SPLITS LEFT MINORITY

"To discourage illegal immigration, do you support or oppose laws making it easier to deport and return illegal immigrants to their home countries?"

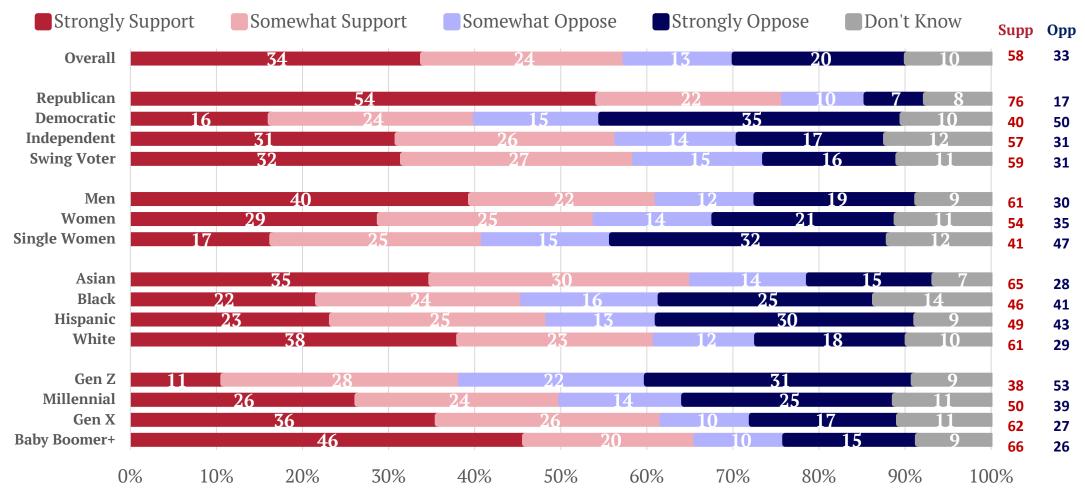


^{*}New Majority voters are determined through a screener survey of statements, asking respondents to rank their agreement on a 0 to 10 scale, as well as the intensity of their approval of the president and party preference on the generic ballot.



NEARLY 6-IN-10 SUPPORT ENDING BIRTHRIGHT CITIZENSHIP

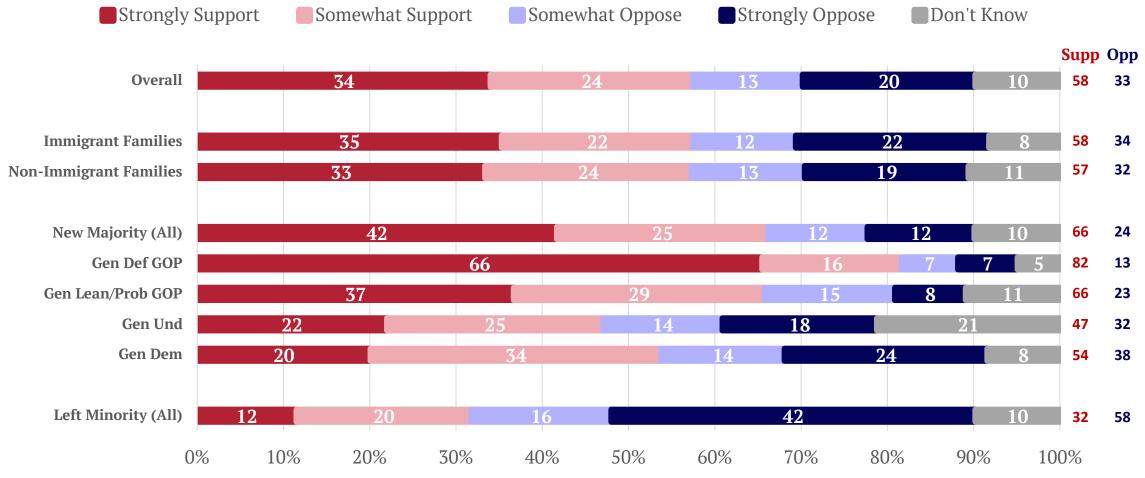
"Right now, any baby born in the United States gets citizenship, even if their parents are in the country illegally. To discourage illegal immigration, do you support or oppose changing the law to give U.S. citizenship only to babies born in the United States who have at least one parent who is a U.S. citizen or legal immigrant?"





ALL NEW MAJORITY VOTING GROUPS SUPPORT ENDING BIRTHRIGHT CITIZENSHIP

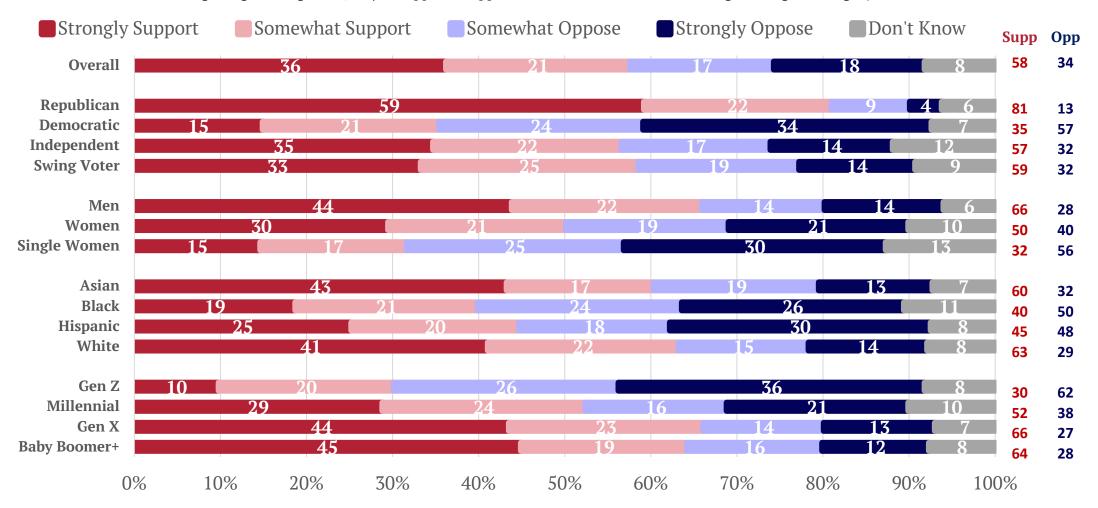
"Right now, any baby born in the United States gets citizenship, even if their parents are in the country illegally. To discourage illegal immigration, do you support or oppose changing the law to give U.S. citizenship only to babies born in the United States who have at least one parent who is a U.S. citizen or legal immigrant?"



^{*}New Majority voters are determined through a screener survey of statements, asking respondents to rank their agreement on a 0 to 10 scale, as well as the intensity of their approval of the president and party preference on the generic ballot.

NEARLY 6-IN-10 VOTERS SUPPORT MAKING IT HARDER FOR ILLEGAL IMMIGRANTS TO GET JOBS

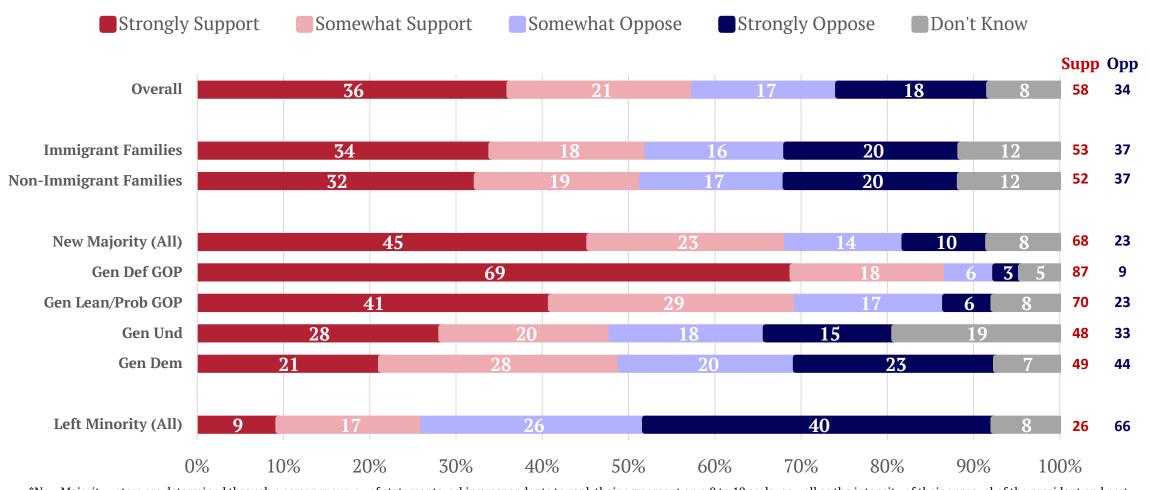
"To discourage illegal immigration, do you support or oppose laws that make it harder for illegal immigrants to get jobs in the United States?"





NEW MAJORITY VOTERS SUPPORT MAKING IT HARDER FOR ILLEGAL IMMIGANTS TO GET JOBS

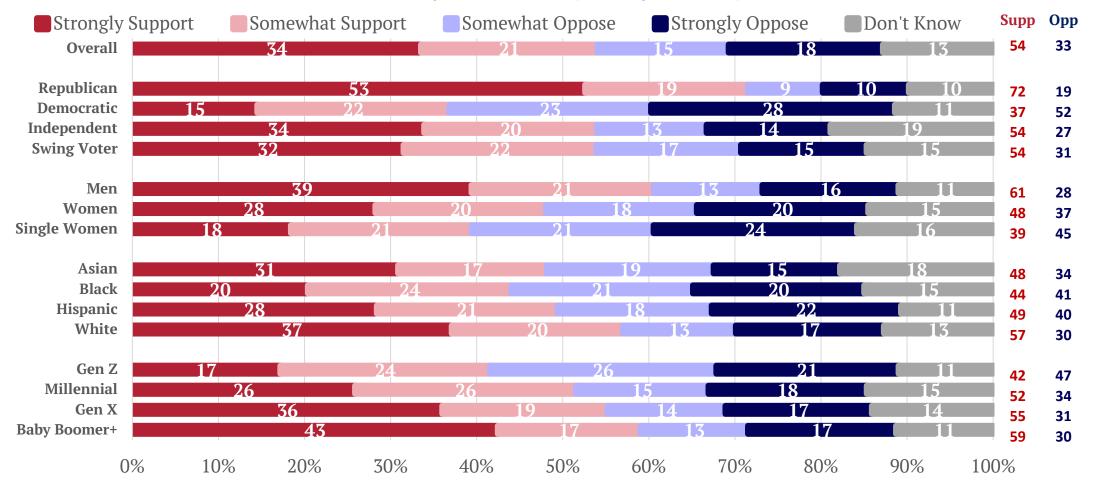
"To discourage illegal immigration, do you support or oppose laws that make it harder for illegal immigrants to get jobs in the United States?"



^{*}New Majority voters are determined through a screener survey of statements, asking respondents to rank their agreement on a 0 to 10 scale, as well as the intensity of their approval of the president and party preference on the generic ballot.

MODEST SUPPORT FOR NOT COUNTING ILLEGAL IMMIGRANTS IN CENSUS

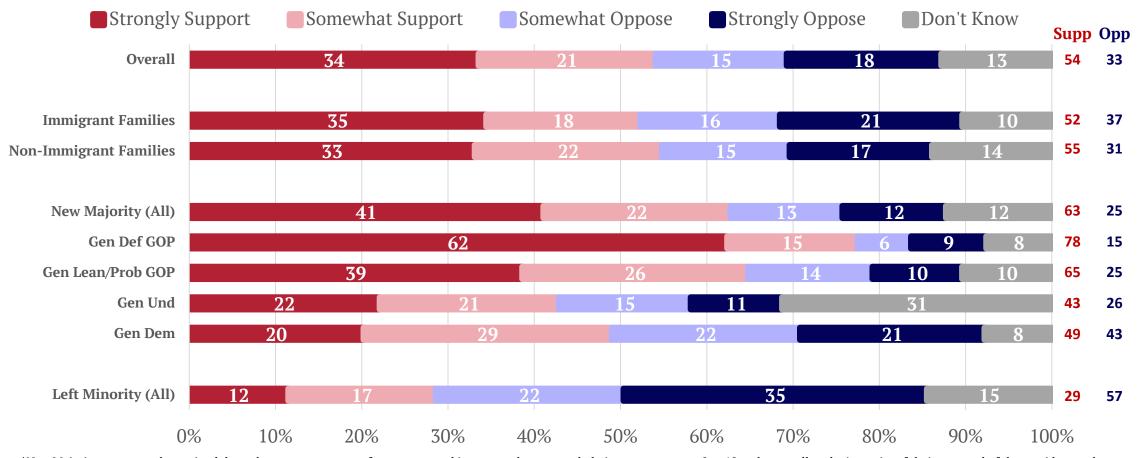
"Every ten years, the U.S. government counts everyone living in the country, including illegal immigrants. This census helps decide how many seats each state gets in the House of Representatives and how to distribute trillions of dollars in federal money to states and communities. Do you support or oppose changing the census to count only U.S. citizens and legal immigrants, instead of everyone living in the country?"

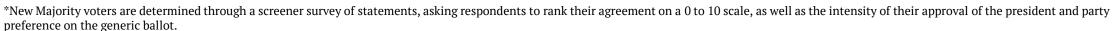




ALL NEW MAJORITY VOTER GROUPS SUPPORT NOT COUNTING ILLEGAL IMMIGRANTS IN CENSUES

"Every ten years, the U.S. government counts everyone living in the country, including illegal immigrants. This census helps decide how many seats each state gets in the House of Representatives and how to distribute trillions of dollars in federal money to states and communities. Do you support or oppose changing the census to count only U.S. citizens and legal immigrants, instead of everyone living in the country?"

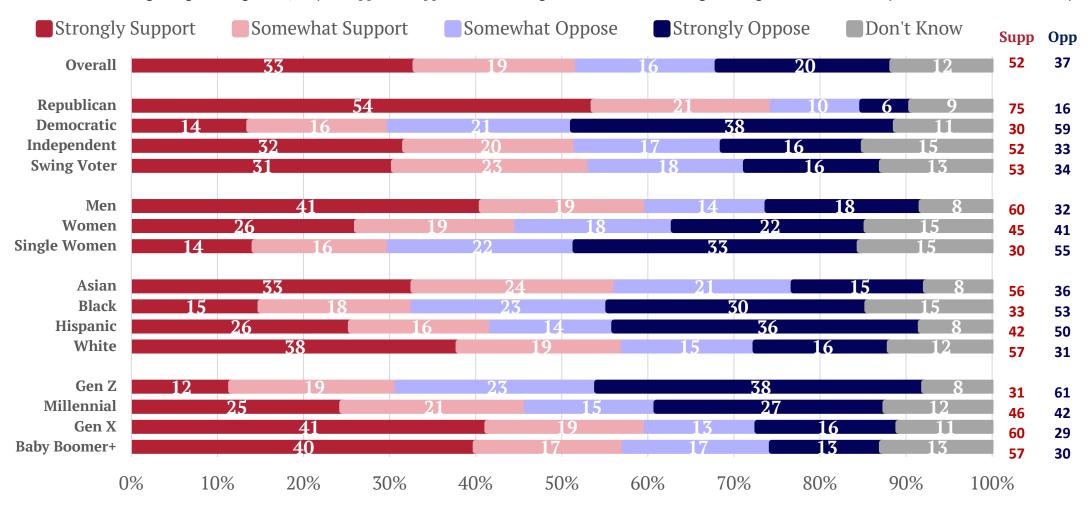






LUKEWARM SUPPORT FOR MAKING IT HARDER FOR ILLEGAL IMMIGRANTS TO SEND MONEY BACK HOME

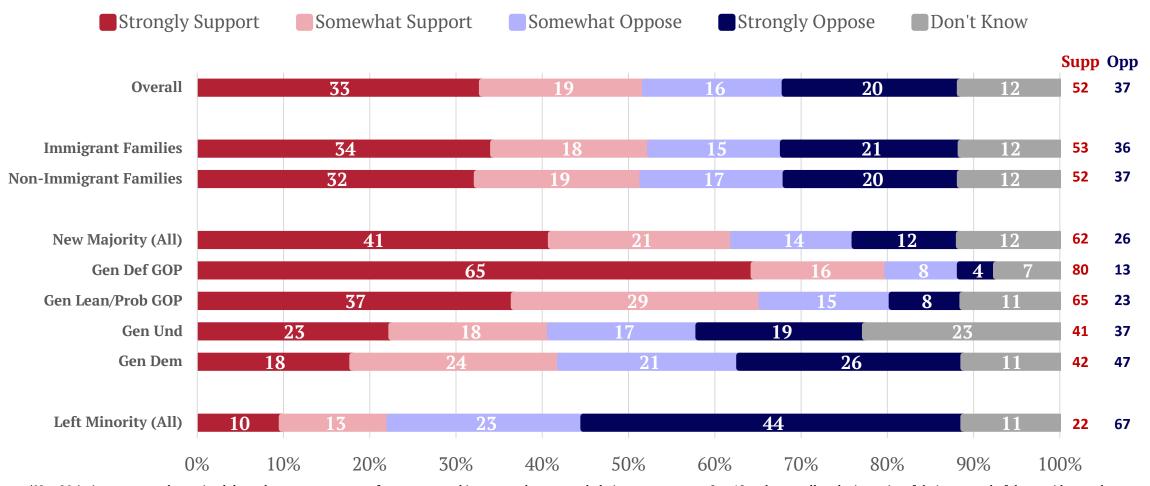
"To discourage illegal immigration, do you support or oppose laws making it more difficult for illegal immigrants to send money back to their home country?"



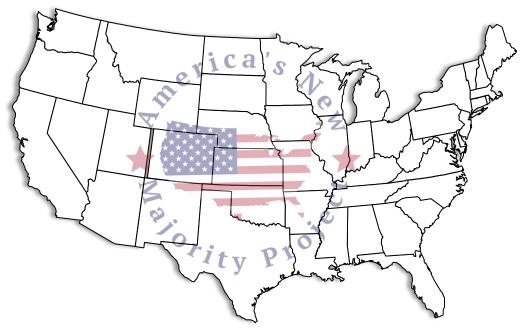


MAKING IT HARDER TO SEND MONEY BACK HOME IS DIVISIVE FOR KEY NEW MAJORITY VOTER GROUPS

"To discourage illegal immigration, do you support or oppose laws making it more difficult for illegal immigrants to send money back to their home country?"



^{*}New Majority voters are determined through a screener survey of statements, asking respondents to rank their agreement on a 0 to 10 scale, as well as the intensity of their approval of the president and party preference on the generic ballot.



New England	5%
Middle Atlantic	13%
East North Central	16%
West North Central	6%
South Atlantic	21%
East South Central	6%
West South Central	11%
Mountain	7%
Pacific	15%

18-29	15%
30-40	17%
41-55	25%
56-65	19%
66+	24%

White	68%
Hispanic	13%
Black	13%
Asian	4%
Other	2%

Male	47%
Female	53%

Democratic	36%
Republican	37%
Independent	27%

Less/4yr College	66%
Bachelor's/P.G	34%

Methodology

Mclaughlin & Associates partnered with Gingrich360 to conduct a national survey for America's New Majority Project. This national survey was conducted among 2,000 registered voters between January 25-28, 2024.

All interviews were conducted online. Survey invitations were distributed randomly within predetermined geographic units. These units were structured to correlate with actual general election turnout.

The sample of 2,000 registered voters has an accuracy of +/- 2.2% at a 95% confidence interval. The numbers in this presentation have been rounded and may not equal 100%.

